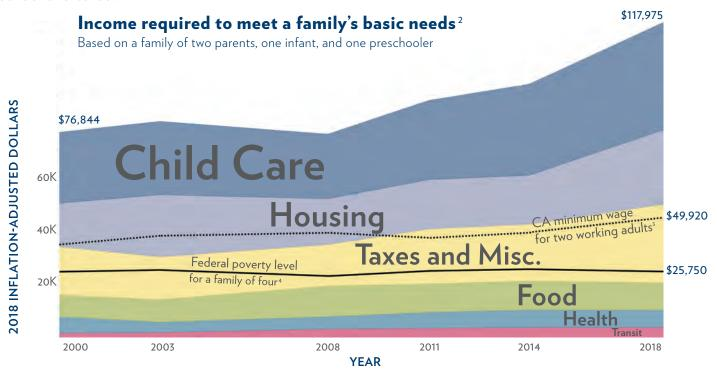
## THE FINANCIAL REALITY FOR **ALAMEDA COUNTY FAMILIES**

### Families are in economic distress and struggling to meet basic needs.

Children who are healthy, food secure, and well-rested have significantly higher levels of academic achievement.<sup>1</sup> By addressing families' basic needs, we can help young children develop to their full potential and succeed later in school and career.



#### Population of Alameda County: 1,629,615

#### Population of 0-5 in Alameda County: 116,890

- More than **3,070** families in Alameda County live at or below the poverty level.5
- 13% of children under 5 years live below poverty level.6
- Households by race that fall below the Self-Sufficiency Standard: 2
  - African American-53%
     Asian/Pacific Islander-28%
  - Latinx-51% Native American-29%

### **CHILD CARE COST IS AN INCREASING BURDEN ON FAMILIES<sup>2</sup>**

Full-time cost for one infant



child care cost

2000-2018

2000 \$12,000 (Inflation adjusted to 2018)

\$21,888

UC Berkeley Tuition7 2019-20

\$14,254

Child care cost has risen far above the cost of state university tuition.

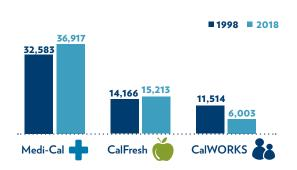
#### CHILDREN EXPERIENCING **HOMELESSNESS**<sup>8</sup>



2013-2014

increase in child homelessness in only three years

#### **NUMBER OF CHILDREN 0-6 RECEIVING PUBLIC BENEFITS**<sup>9</sup>





## OUR WORK IN ALAMEDA COUNTY DISTRICT 2 — SUPERVISOR RICHARD VALLE

First 5 takes an equity-driven approach to improve the lives of children and their families through place-based efforts, partnerships, and community-driven programming. Our work in District 2 includes:

Corresponding map on next page.

### Help Me Grow (HMG)

Our HMG program helps families and providers detect early signs of developmental, social-emotional, and learning concerns before a child enters school. HMG helps families navigate complex systems to receive the necessary supports they need. Between 2014 to 2018 in District 2, **1,630** calls and referrals were made to the HMG phone line.

## ▲ Library Partnerships

We partner with library systems throughout the county to develop story times with play groups that promote kindergarten readiness in underserved communities. In addition, we supply partner libraries with Learning Adventure Backpacks that can be checked out by families throughout the year. Backpacks contain books and materials, in English and Spanish, that build kindergarten readiness skills in four domains: literacy, math, science, and social skills.

## Kindergarten Readiness Assessment

The Kindergarten Readiness Assessment provides a detailed portrait of the social, emotional, and academic skills possessed by incoming kindergarten students across Alameda County. We have funded Applied Survey Research to administer the assessments since 2008, as well as produce a longitudinal study of kindergarten readiness correlated to third grade achievement. Of the nearly **300 students** that were assessed for kindergarten readiness in the schools in your district in 2017, **32% were "fully ready."** The county average was 44% of children ready for kindergarten.

## Neighborhoods Ready for School (NRFS)

We make NRFS grants to support neighborhood-based and resident-led strategies that promote child and family well-being. NRFS grantees build infrastructure and enhance existing community assets to provide safe places for families to learn, play, grow, and even become employed. The program seeks to increase neighborhood-level coordination of existing services in support of children's school readiness and intentionally promotes family leadership and civic engagement opportunities.

## First 5 Alameda County FY 18-19 Contractors and Grantees in District 2

- ① Community Child Care Council (4Cs) of Alameda County (\$535,000)

  More than 500 providers served with technical assistance and coaching.
  - 1. Funding to provide professional development opportunities for the early childhood education workforce in Alameda County and on-site technical assistance and coaching to child care providers enrolled in our Quality Counts program.
  - 2. Funding to provide training and playgroups for family, friend, and neighbor caregivers and family child care providers who care for children birth to age five in Alameda County.
- 2 New Haven Unified School District, Union City Family Center (\$470,000) Nearly 700 people served, including approximately 270 children and 430 primary caregivers.

Union City Family Center promotes "cradle to career" success by engaging and empowering children, youth, and families in the Decoto Community to achieve their full potential. As part of NRFS, Union City Family Center is enhancing its existing pipeline of supports to increase resources and programming for families with young children in support of school readiness.



## OUR WORK IN ALAMEDA COUNTY DISTRICT 2 — SUPERVISOR RICHARD VALLE

### Total District 2 Population: 353,880<sup>10</sup>

District 2 22,193 of children under 5 years 1.4%

of the total Alameda County population

6.3% of the total District 2 population

## 2.3

6.9%
of families with
children under age
5 living below the

poverty level

Families in poverty in District 25



596 families with children under age 5 living below the poverty

### 2016 Strong Start Index Score\*

Above County Average

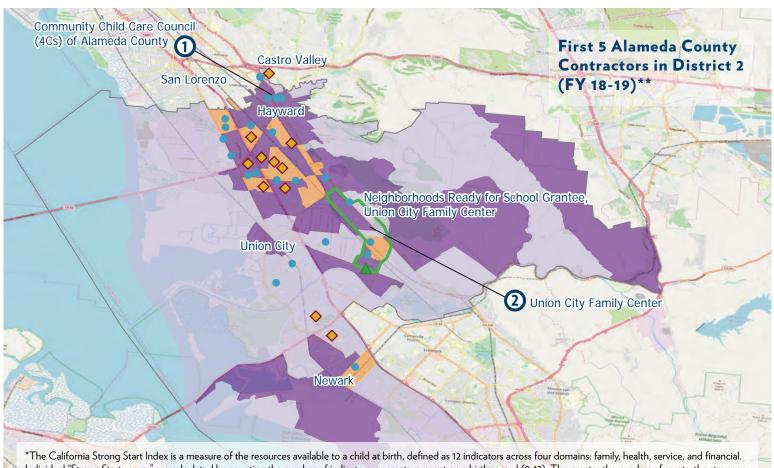
Below State Average

Below County Average

No Data Available

### Legend

- Help Me Grow provider (2013-2019)
- ▲ Library partner
- Participating 2017 Kindergarten Readiness
   Assessment school



\*The California Strong Start Index is a measure of the resources available to a child at birth, defined as 12 indicators across four domains: family, health, service, and financial. Individual "Strong Start scores" are calculated by counting the number of indicators, or assets, present on a birth record (0-12). The greater the number of assets, the stronger the score. The average Strong Start score across all 2016 birth records in California is 8.8 out of 12. The average Strong Start score across all 2016 birth records in Alameda County is slightly higher at 9.4 out of 12. For more information, visit www.strongstartindex.org.

\*\* NOTE: Many contractors provide services across neighborhoods, cities, and district boundaries. Billing addresses have been used for mapping purposes



# QUALITY EARLY CARE AND EDUCATION DISTRICT 2 — SUPERVISOR RICHARD VALLE

We invest in quality early care and education to build the capacity of providers and child care sites through rating, coaching, and professional development to improve the quality of early childhood education programs. Sites are rated through our Quality Counts program and those ratings can be accessed by families.

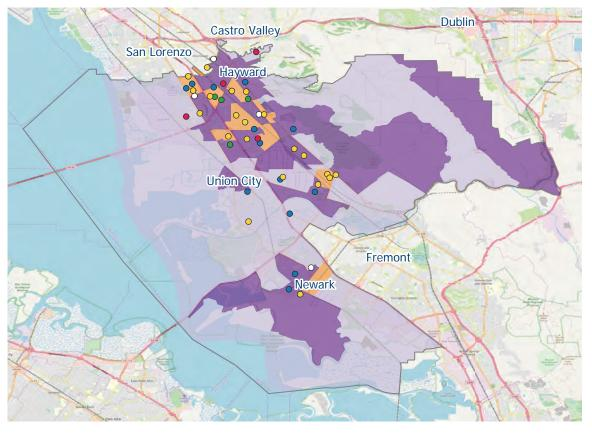
## District 2 child care sites participating in First 5's Quality Counts program.



total sites

family child care THE STATE OF THE S

41 center-based 2,087
total children



### Legend

### 2016 Strong Start Index Score

- Above County Average
- Below County Average
- Below State Average
- No Data Available

### FY 2018-2019 Quality Counts rating (5 = highest quality)

- Rating: 5
- Rating: 4
- Rating: 3
- Rating: 1 or 2
- No Rating

\*This information includes Step 2 and Step 3 sites, some of which have not received a rating; Center-Based Care and Family Child Care Sites that are, or will be rated; sites that closed or dropped from Quality Counts at some point during the report year; and sites that dropped prior to the reporting year, but whose rating is still valid.

- 1. Ickovics, J. R., Carroll-Scott, A., Peters, S. M., Schwartz, M., Gilstad-Hayden, K., & McCaslin, C. (2014). Health and Academic Achievement: Cumulative Effects of Health Assets on Standardized Test Scores Among Urban Youth in the United States. Journal of School Health, 84(1), 40-48. doi: 10.1111/josh.12117. Federal poverty level is based on a family of four. California minimum wage shown is for two working adults.
- 2. Insight Center. Family Needs Calculator (formerly the Self-Sufficiency Standard). Retrieved from https://insightcced.org/2018-family-needs-calculator/
- 3. Department of Industrial Relations. Minimum Wage (income of two full-time working adults at California minimum wage, as of January 1, 2019). Retrieved from https://www.dir.ca.gov/dlse/FAQ\_MinimumWage.htm
- 4. US Department of Health & Human Services. US Federal Poverty Guidelines Used to Determine Financial Eligibility for Certain Federal Programs. Retrieved from https://aspe.hhs.gov/poverty-guidelines
- 5. U.S. Census Bureau, 2013-2017 American Community Survey 5-Year Estimates, Table S1702 ("Poverty Status in the Past 12 Months of Families")
- 6. United States Census Bureau. 2016 American Community Survey 1-year Estimates, Retrieved from https://www.census.gov/programs-surveys/acs/technical-documentation/table-and-geography-changes/2016/1-year.html
- 7. University of California, Berkeley. Cost of Attendance. Retrieved from https://financialaid.berkeley.edu/cost-attendance
- 8. Report to Alameda County Office of Education on McKinney-Vento Needs by HTA.
- 9. Alameda County Social Services Agency
- 10. United States Census Bureau. 2013–2017 American Community Survey 5-year Estimates. Retrieved from https://www.census.gov/programs-surveys/acs/technical-documentation/table-and-geography-changes/2017/5-year.html. 322,388 estimate of population for whom poverty status is determined.